

4. BS-1080LCD Digital Monocular Zoom Microscope



BS-1080LCD1/2/3/4

Introduction

BS-1080LCD Series LCD Digital Monocular Zoom microscopes adopt apochromatic parallel optical imaging system and provide high resolution and sharp stereoscopic images. The camera system comes with a HDMI, WIFI camera and 11.6" retina LCD screen. The camera can be controlled with mouse to take pictures, take videos and make measurement, it can work without PC. This series microscopes are designed for the applications in the fields of machine vision, industrial inspection and scientific research. Modularization product portfolio and excellent performance make them a better choice in these areas.

Features

- 1. Adopt apochromatic parallel optical imaging system, use advanced multi-layer coating technology. Get high-resolution and high contrast images, naturally restore the true colors of observed objects.
- 2. Compact design, it is very suitable for the small installation space.
- 3. Zoom ratio 1:8.3, zoom range 0.6×-5×, standard working distance 88mm, can meet the requirement of circuit board, electronics, semi-conductor and other industrial inspections.
- 4. There are a variety of auxiliary lens and C-mount eyepiece adapter for option, make the system's total magnification range 1.65×-1050×, working distance 0.4mm-270mm, object field of view 0.12mm-72mm.
- 5. BAL-48A LED Ring light is standard, Polarizing illumination, Coaxial illumination system are optional, Coaxial illumination adopts single high brightness 3W LED, color temperature 5500K, uniform lighting, suitable for high reflectivity surface precision detection and limited exterior lighting occasions.
- 6. Adopt modular design, various additional accessories are optional to make the microscope a powerful devoice for your jobs.
- 7. The camera system comes with a HDMI, WIFI camera and 11.6" retina LCD screen, controlled by mouse.



Application

BS-1080LCD series LCD Digital Monocular Zoom Microscope are widely used in educational demonstration, agriculture research, industrial material, semi-conductor, integrated circuit board inspection area and so on.

Specification

Item	Specification	BS-1080	BS-1080	BS-1080	BS-1080
item	Specification	LCD1	LCD2	LCD3	LCD3
Optical System	Infinite apochromatic parallel optical system	•	•	•	•
Zoom Lens	Optical zoom magnification: 0.6-5.0×	•	•	•	•
Zoom ratio	1:8.3	•	•	•	•
Mounting Size	Ф40mm	•	•	•	•
	BLC-520 digital camera with HDMI and WIFI output, can capture				
	2.0MP pictures, videos and do measurement, control with mouse;	•			
	11.6 inch LCD screen, resolution 1920*1080				
	BLC-520AF Auto focus digital camera with HDMI and WIFI output,				
	can capture 2.0MP pictures, videos and do measurement, control		•		
LCD Digital	with mouse; 11.6 inch LCD screen, resolution 1920*1080				
Camera	BLC-550 digital camera with HDMI and WIFI output, can capture				
	5.0MP pictures, videos and do measurement, control with mouse;			•	
	11.6 inch LCD screen, resolution 1920*1080.				
	BLC-550AF Auto focus digital camera with HDMI and WIFI output,				
	can capture 5.0MP pictures, videos and do measurement, control				•
	with mouse; 11.6 inch LCD screen, resolution 1920*1080				
	0.3× C-mount adapter	0	0	0	0
	0.4× C-mount adapter	0	0	0	0
	0.5× C-mount adapter	•	•	•	•
C may nt Adaptor	0.67× C-mount adapter	0	0	0	0
C-mount Adapter	1× C-mount adapter	0	0	0	0
	1.5× C-mount adapter	0	0	0	0
	2× C-mount adapter	0	0	0	0
	3× C-mount adapter	0	0	0	0
Auxiliary Lens	0.3× /WD: 270mm	0	0	0	0
	0.5× / WD: 160mm	0	0	0	0
	0.6× / WD: 130mm	0	0	0	0
	1× / WD: 88mm	•	•	•	•
	1.5× / WD: 52mm	0	0	0	0
	2× / WD: 39mm	0	0	0	0
Infinite LWD Plan	5×, NA: 0.12, WD: 26.1mm	0	0	0	0
	10×, NA: 0.25, WD: 20.2mm	0	0	0	0
Achromatic	20×, NA: 0.40, WD: 8.8mm	0	0	0	0
Metallurgical	40×, NA: 0.6, WD: 3.98mm	0	0	0	0
Objective Lens	50×, NA: 0.70, WD: 3.68mm	0	0	0	0



Beijing BestScope Technology Co., Ltd.

	<u> </u>	•		0,	
	60×, NA: 0.75, WD: 1.22mm	0	0	0	0
	80×, NA: 0.80, WD: 1.25mm	0	0	0	0
	100×, NA: 0.85, WD: 0.4mm	0	0	0	0
Infinite LWD Plan	5×, NA: 0.13, WD: 44.5mm		0	0	0
Apochromatic	10×, NA: 0.28, WD: 34mm	0	0	0	0
Metallurgical	20×, NA: 0.29, WD: 31mm	0	0	0	0
Objective	50×, NA: 0.42, WD: 20.1mm	0	0	0	0
	Coaxial Device, light input port Φ 11mm (does not include light source)	0	0	0	0
Coaxial light	Coaxial point light source: 3W LED, 5500K, brightness adjustable	0	0	0	0
Device	Polarized Coaxial Device, light input port Φ11mm (does not include light source)	0	0	0	0
	BAL-48A LED Ring light, brightness adjustable	•	•	•	•
Ring Light	Polarized LED Ring light, brightness adjustable	0	0	0	0
	Metallurgical objective adapter (used to connect metallurgical objectives onto the zoom body)		0	0	0
Other	Triple Nosepiece for metallurgical objectives	0	0	0	0
Accessories	BSL-3B LED light source with dual goose neck light guide, 6.5W	0	0	0	0
	BMS-302 X-Y moving stage	0	0	0	0
Stand and focus arm	BA1 Pillar type column plain stand with coarse focus arm, base size 330×300×10mm		•	•	•
	BA2 Pillar type column plain stand with coarse and fine focus arm, base size 330×300×10mm	0	0	0	0
	BA3 Square type column plain stand with coarse and fine focus arm, base size 330×300×10mm	0	0	0	0
	BA4 Square type column plain stand with coarse and fine focus arm, transmitted 10W LED illumination, base size 330×300×10mm	0	0	0	0
			1	1	1

Note: •Standard Outfit, oOptional

Optical Parameter

Auxiliary	CCD C-mount Adapter									
Objectives		0.3×	0.4×	0.5×	0.67×	1.0×	1.5×	2.0×	3.0×	
Standard 1.0×/ WD:86mm	Total	0.18×-1.5×	0.24×-	0.3×-2.5×	0.4×-	0.6-5.0×	0.9×-7.5×	1.2× -	1.8×-15×	
	Mag.		2.0×		3.35×			10.0×		
	FOV	26×20-	20×15-	16×12-	12×9-	8×6-	5×4-	4×3-	2.6×2-	
	(mm)	3×2.0	2×1.8	1.9×1.4	1.43×1.07	0.9×0.7	0.6×0.5	0.5×0.36	0.3×0.2	
	Total	0.05×-0.45×	0.07×-	0.09×-	0.12×-	0.18×-	0.27×-	0.36×-3×	0.54×-4.5×	
0.3×/	Mag.		0.6×	0.75×	1.0×	1.5×	2.25×			
WD:270mm	FOV	96×72-	68×51-	53×40-	40×30-	26×20-	18×13-	13×10-	9×6.6-	
	(mm)	10.6×8	8×6	6.4×4.8	4.8×3.6	3.2×2.4	2×1.6	1.6×1.2	1.1×0.8	
0.5×	Total	0.09×-0.75×	0.12×-1×	0.15×-	0.201×-	0.3×-2.5×	0.45×-	0.6×-5×	0.9×-7.5×	
/WD:160mm	Mag.			1.25×	1.68×		3.75×			



Beijing BestScope Technology Co., Ltd.

	FOV	53×40-	40×30-	32×24-	23.88×17.	16×12-	11×8-	8×6-	5×4-
	(mm)	6.4×4.8	4.8×3.6	3.8×2.8	9-	1.9×1.4	1.3×0.9	0.9×0.7	0.6×0.5
					2.85×2.14				
	Total	0.22×-0.9×	0.144×-	0.18×-	0.24×-	0.36×-3×	0.54×-	0.72×-6×	1.08×-9×
0.6×/	Mag.		1.2×	1.5×	2.0×		4.5×		
WD:130mm	FOV	22×16-	33×25-	26×20-	20×15-	13×10-	9×6.6-	6.6×51-	4.4×3-
	(mm)	.3 ×4	4×3	3×2	2.4×1.8	1.6×1.2	1.1×0.8	0.8×0.6	0.5×0.4
	Total	0.27×-2.25×	0.36×-3×	0.45×-	0.6×-5.0×	0.9×-7.5×	1.35×-	1.8×-15×	2.7×-22.5×
1.5×/	Mag.			3.75×			11.25×		
WD:50mm	FOV	18×13-	13×10-	11×8-	8×6-	5×4-	3.5×2.6-	2.6×2-	1.7×1.3-
	(mm)	2×1.6	1.6×1.2	1.3×0.9	0.9×0.7	0.6×0.5	0.4×0.3	0.3×0.24	0.2×0.1
	Total	0.36×-3×	0.48×-4×	0.6×-5.0×	0.8×-6.7×	1.2×-10×	1.8×-15×	2.4×-20×	3.6×-30×
2.0×/	Mag.								
WD:39mm	FOV	13×10-	10×7.5-	8×6-	6×4.5-	4×3-	2.6×2-	2×1.5-	1.3×1-
	(mm)	1.6×1.2	1.2×0.9	0.9×0.7	0.7×0.54	0.5×0.36	0.3×0.2	0.2×0.18	0.16×0.12

Remark: Total magnification of lens = Magnification of zoom body \times CCD adapter magnification \times Objective magnification, The range of Field of View is based on 1/3"CCD Camera (Sensor Width 4.8mm, Height 3.6mm), FOV= the size of camera sensor / total Optical Magnification.

Accessories



CCD C-mount adapter



BS-1080A with coaxial device



Auxiliary Objective



BAL-48A LED ring light







LED point light for Coaxial Device

BMS-302 X-Y stage




BA1 Stand



BA2 Stand



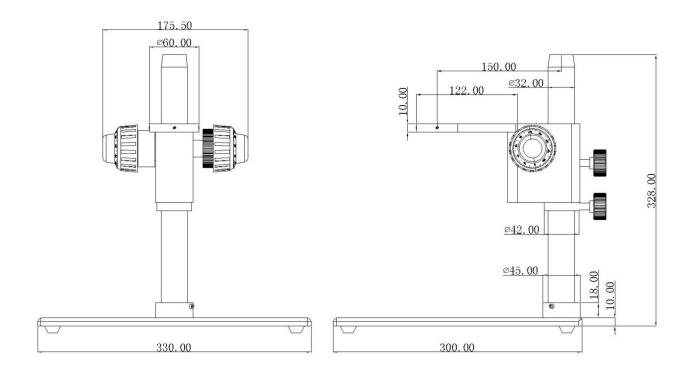
BA3 Stand

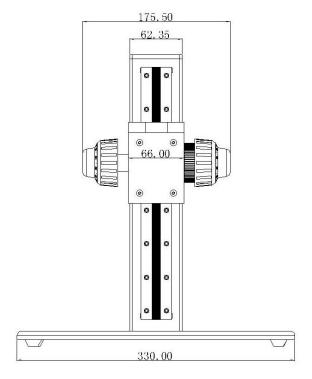


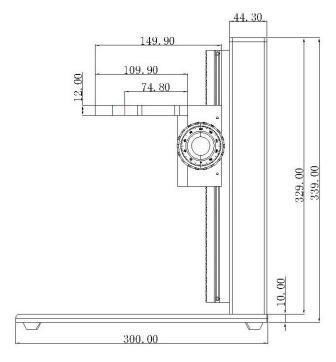
BA4 Stand



Dimension







Unit: mm